
STEPS TO BECOMING A FOREIGN SERVICE DIPLOMATIC **TECHNOLOGY OFFICER**

STEP 1:

REVIEW THE VACANCY ANNOUNCEMENT AND CONFIRM YOUR ELIGIBILITY TO APPLY

View the Diplomatic Technology Officer (DTO) Vacancy Announcement.





STEP 2: **SUBMIT YOUR APPLICATION**

Now that you have confirmed your eligibility to apply and meet the required qualifications, the next step is to complete the online application. The application includes education and professional experience, as well as Personal Narrative questions and a Statement of Interest.

Complete the online application and register for the **Diplomatice Technology Officer Test.**

STEP 3:

TAKE THE DIPLOMATIC **TECHNOLOGY** OFFICER TEST (DTOT)

Choose a test date and Pearson VUE test location that is convenient for you to take the DTOT. You will receive your score on the same day you test. This information will also be provided to the U.S. Department of State.






STEP 4: **QUALIFICATIONS EVALUATION PANEL**

If your DTOT results qualify, you will be asked via email to submit documentation by a specific deadline to demonstrate your educational or military qualifications. Applicants qualifying for the DTO position based on U.S. Military IT-related training or specialty should provide their DD-214 that clearly shows one of the U.S. Military branches specialty codes (MOS) or designators and specialty title, and U.S. Military training report with the title of the training. You must submit your documents by the date indicated to qualify for the Qualifications **Evaluation Panel.**

STEP 5:

SUBMIT TRANSCRIPTS AND/OR **MILITARY DOCUMENTS**

Applications of candidates whose DTOT results qualify and meet the minimum qualifications articulated in the Vacancy Announcement as confirmed in their emailed documents will move forward to a Qualifications Evaluation Panel (QEP) for further review. The members of the QEP are experienced Foreign Service IT professionals. Your education, skills, abilities, motivation, professional experience, and job history will be considered and evaluated in more detail.





STEP 6: TAKE THE DIPLOMATIC **TECHNOLOGY OFFICER ASSESSMENT**

referred by the QEP, and whose education and/or military service were verified, will be invited to participate in the Foreign Service Specialist Assessment process. The Foreign Service Specialist Assessment will be conducted virtually (VFSSA) over two days from a location of the candidate's choice.

Candidates whose DTOT results qualified, who were

The Assessment includes a case management exercise and structured interview to determine whether candidates demonstrate the **Dimensions** that are essential to the successful performance as an Diplomatic Technology Officer. Please note that VFSSAs are scheduled periodically throughout the year. While we communicate with applicants during the process to notify them of next steps, it could take four to six months from the DTOT to the Assessment stage.

Download the Foreign Service Specialist Assessment Information Guide.



CLEARANCES -**MEDICAL & SECURITY**


STEP 7:

in order to be hired and serve abroad. Visit the Career Resources Download Center for a list of forms intended for those who have received conditional offers of employment after the Specialist Assessment.

All candidates must receive medical and security clearances



Visit the Download Center




STEP 8: **SUITABILITY REVIEW PANEL** Upon completion of the background investigation, the

candidate's information will go before a Suitability Review Panel to determine if they are suitable for a career in the Foreign Service.

STEP 9:

REGISTER OF CLEARED CANDIDATES

Candidates who received a conditional offer of employment and who have successfully completed the previous stages will be placed on the Diplomatic Technology Officer Register, and ranked according to their overall assessment scores, including language bonuses/veterans' preference points.





ATES OF